

Ishita H, Michelle C, Vedant B, Tommy N

# **CONTENTS**

01

**OVERVIEW** 

02

**UPDATE** 

03

REQUIREMENTS

04

**CONCEPTUAL MODEL** 

05

**IDEATION** 

06

**NEXT STEPS** 

# 01 Overview & Recap

Background & Design Approach



#### **Problem Statement**

- Pandemic highlighted supply distribution & disruption concerns
  - PPE heightened demand
  - Increased workforce movements
- Strong healthcare system to tackle future black swan events like COVID-19



### How we left things

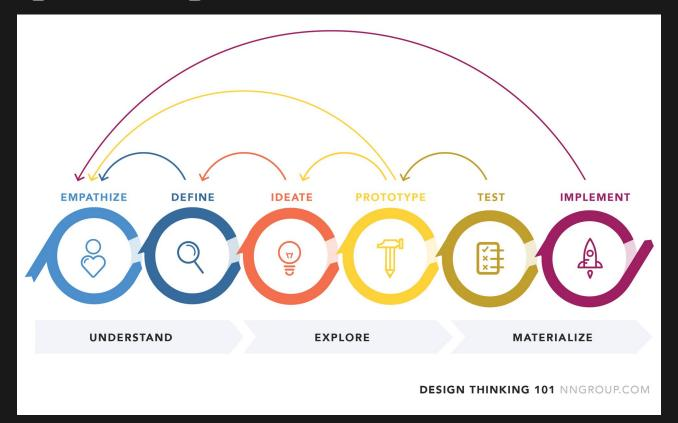
#### Empathize

- 6 main stakeholders
  - i. Purchasing
  - ii. Contracting
  - iii. Clinical Advisory
  - iv. Clinical End Users
  - v. Supply Operations
  - vi. Data Management
- Mapping of (initial understand) of current disruption management process

#### To Define

- To determine operating fields in current tracker
- To work with Partners to get more detailed info of respective stakeholders
- To finalize requirements
- To Ideate

# Design Thinking Framework



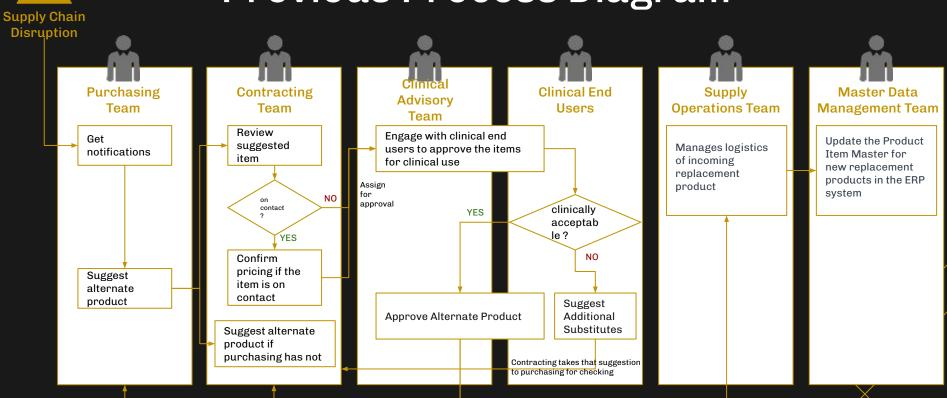
# 02 Update

What's new?





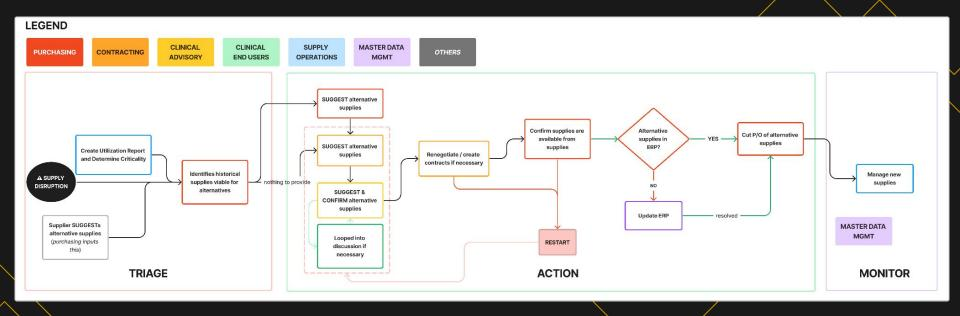
# Previous Process Diagram



# Modification of process flow

- Why?
  - Define phase was still incomplete we needed more information
  - New info were uncovered about the process
  - Need for better understanding of process to finalize requirements
- Sources:
  - Fields used in current tracker/dashboard
  - Multiple rounds of discussion with project partners

# **Modified Process Flow Diagram**



### Task example

- Why?
  - The process flow diagram is high-level
  - Our process is fairly complicated, a task example will help to conceptualize the process

# Task analysis diagram

- Why?
  - For more granularity of the process flow
  - To pinpoint the problematic tasks in the process
  - To pinpoint how our proposed dashboard fits in the process and improves functionality

#### Task Example

During a routine check John (SOT) found out that Product A (cardiology) supplied by Supplier A got backordered. He ran a utilization report and called Alencia (PT) about this backordered SD and its priority. Alencia called Supplier A by phone and asked for a set of suggestions for alt items from them. After 3 days, Supplier A emailed details of Product A as an alt item. Alencia creates a tracker entry for this SD. She also looks up the history of replacement items and suggests Product B with Product A in the tracker. Alencia assigns Edward, Janet, Paul, and Jonah in an email thread. After calling several people in different teams, Alencia finds John (CT) who is specialized into cardiology product contracts. She adds him in email thread.

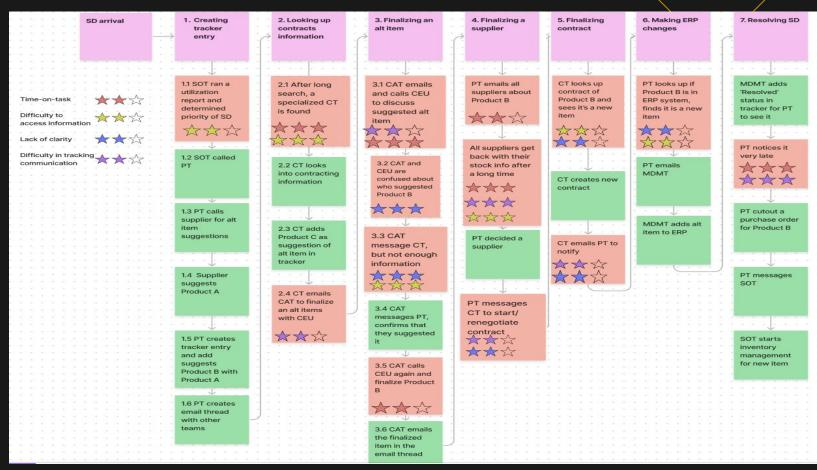
John (CT) looks into contracts of suggested alternatives and replacement items used before, and suggested another item, Product C, in the tracker. He emailed Janet (CAT) to discuss with Paul (CEU) and finalize an alt item.

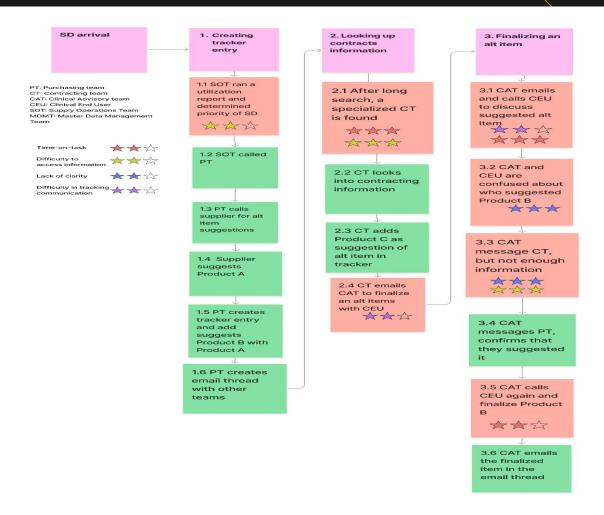
Janet (CAT) emailed Paul(CEU) but since he is a busy nurse he is late with emails. After several days, Janet tries again and calls by phone (Confusion, Difficulty tracking). They discuss about Product A, B, and C and have a question about B, but are confused which team actually suggested the product, as that info is not in the tracker. Janet sends a chat msg to John again, who replies that he didn't. Janet sends another msg to Alencia, who clarifies the confusion. Janet calls Paul again (Time-on-task), and they discuss and finalize Product B. Janet sends an email about it in the email thread.

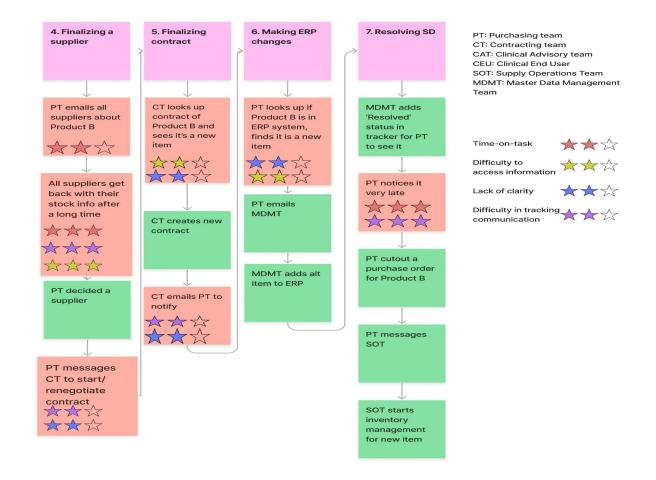
Alencia emails all suppliers they have contacts of, asking whether they have Product B in stock. They all get back after a long time. Valencia decides Supplier B and emails John. John looks up the contract for B and sees it is a new item. He creates the contract. Then he sends an email to Alencia to notify her. Alecia looks up if the Product B is in the ERP system. Since it's a new product, it's not in ERP. So Alencia emails Jonah in the email thread. Jonah (MDMT) adds the alt item in the ERP system.

onah adds a resolved status for this SD in the tracker, but Alencia only notices this during her weekly review of trackers 3 days later (Time-on-task: delay, level of confusion: high). Then Alencia put out a purchase order for that item. Alencia sends a message to John in MS teams, and John starts inventory management tasks to receive the alt item.

# Task Analysis Diagram









# Pain Points and Requirements

# <Which Pain Point> Can Be Solved By <What Requirement>

User Profiles	Current Pain/Frustrations	Requirements
Purchase	Manual entry of information from supplier/SD notification	View all SD notifications in a compact and informative manner
	Lengthy process of manually matching backorder reports from suppliers to existing supply disruptions	Generate report
Contracting	Priorities of SDs are difficult to determine from trackers	Priority of SD
	Time-consuming to determine the availability of new supply in the marketplace for product replacements	Embedded communication channel
	Requires manual review process to get the contract information (e.g., pricing) in the master item catalog	Integrate external systems to dashboard
	No cross-reference table of products available in the market that could be functional equivalents	Find alternate products easily
Clinical (Advisor)	Priorities of SDs are difficult to determine from trackers	Priority of SD
	Engagement with end users and supplier discussions is a manual process (email,chat,phone)	Embedded communication channel
	No cross-reference table of products available in the market as potential replacements	Find alternate products easily
Clinical (End User)	Finding alternate product is a manual process	Find alternate products easily
	Engagement with clinical advisory team (phone, email, chat communication) is time-consuming $ \\$	Embedded communication channel
Supply operations	The current tracker only reflects the initial estimate from discussions with backordered suppliers and purchasing, so it is hard to determine the updated ETA of backordered product and flag tracker records for future review that have ETA's past their estimates where product has not recovered.	Generate report
		Priority of SD
	Not enough information about currently available stock from the incoming supplier in the tracker	Generate report
	There is no live view of the currently available stock in inventory for the backordered product to determine how many days of stock on hand (SOH) is available to rank the urgency of the supply disruptions.	Integrate external systems to dashboard
	There is no workflow tracking or adequate status to bucket the various phases of each supply disruption record. $\label{eq:condition}$	View all SD notifications in a compact and informative manner
		Embedded communication channel

User Profiles	v	Current Pain/Frustrations	Requirements	ΨŸ
Purchase	supplier/SD no There is no wo		View all SD notifications in a compact and informative manner	
Supply operations		There is no workflow tracking or adequate status to bucket the various phases of each supply disruption record	View all SD notifications in a compact and informative manner	
User Profiles	~	Current Pain/Frustrations	Requirements	<b>₽</b> ₹
Contracting		Priorities of SDs are difficult to determine from trackers	Priority of SD	
Clinical (Advisor)		Priorities of SDs are difficult to determine from trackers	Priority of SD	
Supply operations		discussions with backordered suppliers and purchasing, so it is hard to determine the updated ETA of		
		backordered product and flag tracker records for future review that have ETA's past their estimates where	Priority of SD	
User Profiles		Current Pain/Frustrations	Requirements	<b>₽</b> ₹
Contracting		Time-consuming to determine the availability of new supply in the marketplace for product replacements	Embedded communication channel	
Clinical (Advisor)		Engagement with end users and supplier discussions is a manual process (email,chat,phone)	Embedded communication channel	
Clinical (End User)		Engagement with clinical advisory team (phone, email, chat communication) is time-consuming	Embedded communication channel	
Supply operations		There is no workflow tracking or adequate status to	Embedded communication channel	_
User Profiles				
	-	Current Pain/Frustrations  Requires manual review process to get the contract	Requirements	₽¥
Contracting		information(e.g., pricing) in the master item catalog	Integrate external systems to dashboa	rd
Supply operations		There is no live view of the currently available stock in inventory for the backordered product to determine how	3,1311	
operations		many days of stock on hand (SOH) is available to rank		
<u> </u>		the urgency of the supply disruptions.	Integrate external systems to dashboa	rd
User Profiles	7	Current Pain/Frustrations	▼ Requirements	,
Contracting		No cross-reference table of products available in the market that could be functional equivalents	Find alternate products easily	
Clinical (Advisor)		No cross-reference table of products available in the market as potential replacements	Find alternate products easily	
Clinical (End User)		Finding alternate product is a manual process	Find alternate products easily	
	_			
User Profiles	V	Current Pain/Frustrations	Requirements	ΨŸ
		Lengthy process of manually matching backorder reports	Generate report	
Purchase		from suppliers to existing supply disruptions		_
Purchase  Supply operations		from suppliers to existing supply disruptions The current tracker only reflects the initial estimate from Not enough information about currently available stock from the incoming supplier in the tracker	Generate report  Generate report	

Ishita H, Michelle

# Requirement Lists & Ideated Features

View all Supply Disruption(SD) notifications in a compact way

Show progress of SD

Show currently assigned team and team member Feature to filter assigned SD's of a team/team member Show concentration of work for each team/ team member (e.g.,badge) An overview table that shows information about all supply disruption entries

2. Priority of SD

Set/change the priority of SD and notify stakeholders Filtering feature(e.g., by priority, the concentration of work, etc.) in the SD table

3. Embedded communication channel

Track and display communicat ion history for each SD Track history of changes made for each SD Show email addresses of suppliers to contact them Assign a team member to an SD Feature to note interactions among stakeholders for each SD

Search for team member by concentration of work

Color-code interaction of each team Manage access to certain information, depending on the team

Notify involved stakeholders of any changes made for each Send out a form to suppliers to fill alt items and their available stock they can offer 4. Integrate external systems to dashboard

Add a database for alternative products and search directly from dashboard Integrate ERP system and contract database with the dashboard to automatically pull data into the dashboard

5. Find alternate products easily

Integrate a database for alternative products and search directly from dashboard

6. Generate report

Feature to generate routine reports to easily find critical SDs

Feature to generate report for matching backorder

Feature to generate report for currently available stock

#### **MoSCoW Matrix**



#### Must have

**Filtered Views** for user profiles and/or specialized roles **User Profile** for data/history tracking & manage work/ notifications

Progress &

and tasks

(Active, On-

Hold, Blocked,

Contracting...)

Assign/Tagging

for disruption

and task

Status of work,

Manage access to certain information. depending on

the team An overview table that

Filtering shows feature(e.g., by information priority, the about all supply concentration of disruption work, etc.) in entries the SD table

Show currently assigned team and team member

**Manual Priority** override to finetune work priority



#### Should have

Save point (notes?) in communication for Progress & Status (from external communication

tools)

Changelog of

modifications. edits, etc. for update & progress tracking

lookup/handoff

Internal SME

index for easy

Badge to identify specialized roles per profile

Add a database for alternative products and search directly from dashboard



#### Could have

Modular dashboard components for customizations

Supplier Colour-coded contact index components/ for easy lookup interactions for and handoff visual ease

Stock insight from all profiles

Notify involved stakeholders of any changes made for each

Supplier-facing

form to optimize

internal data

collection and

work (stock.

ETA)



#### Won't have

Integrate a database for alternative products and search directly from dashboard

Feature to generate report for matching backorder

Feature to generate report for currently available stock

Computer-

Generated

Priority to

assess

Integrate ERP system and contract database with the dashboard to automatically pull data into the dashboard







Embedde communicatio n channel



Priority of SD









Generate



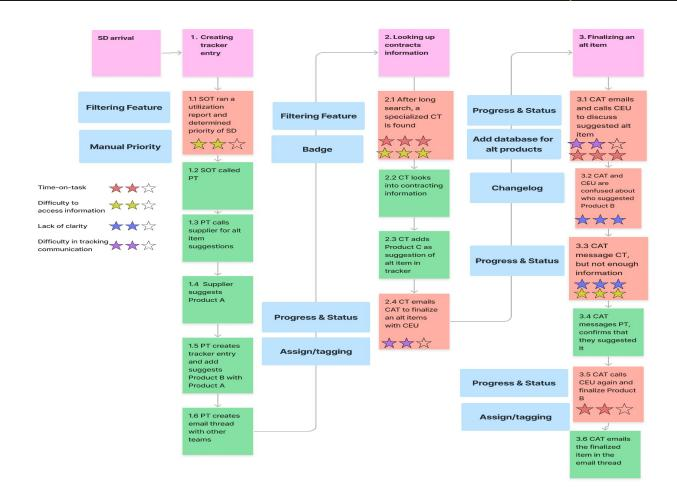


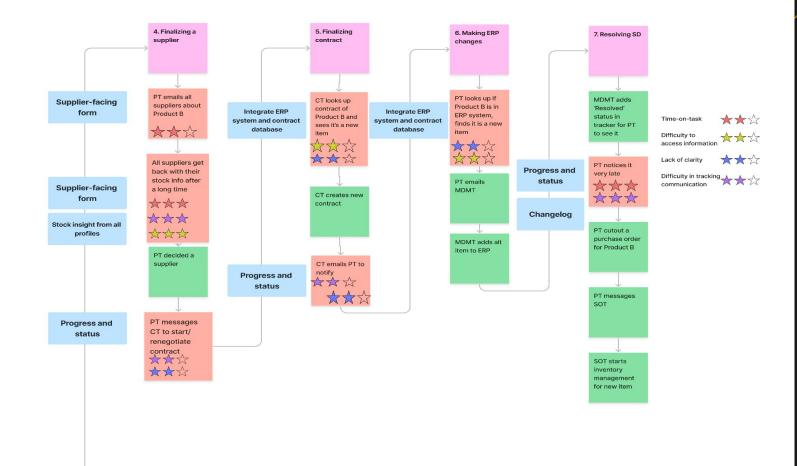










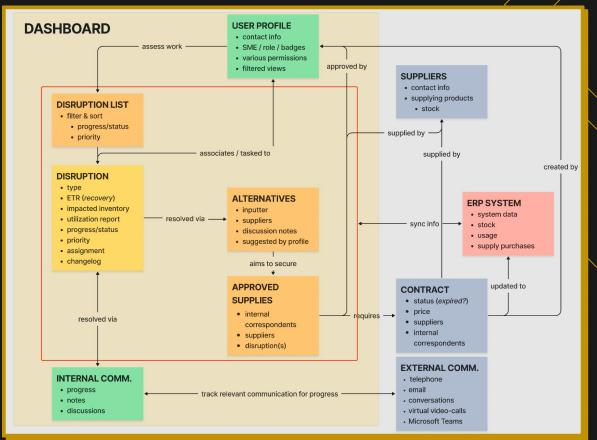




# **Conceptual Model**

### Metaphors

- Source-of-truth Dashboard
- Co-editing sheet

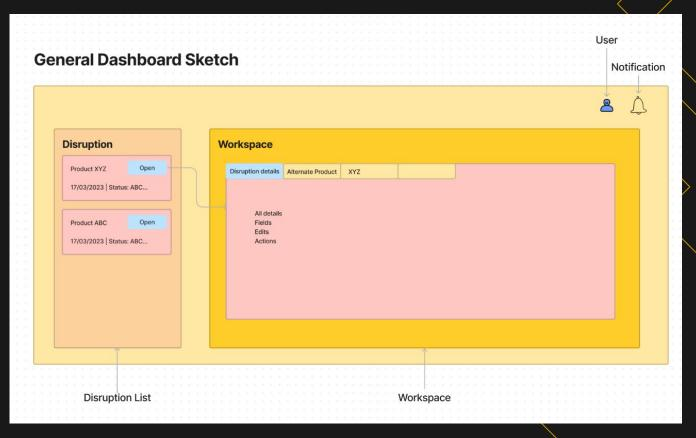




# UI dependent conceptual sketch

#### Some ideas:

- Simplistic (No clutter)
- Co-editing sheet
- User
- Notifications



# UI dependent conceptual sketch

#### Some ideas:

• Progress, Details

Supply Disruption Notification (Overview)	Supply Disruption ID	Type of Disruption	Parameters	Priority	Current Supplier	Purchasing	Contracting	Progress
	D101	Discontinuation		1	ABC company	suggested product	suggested product	₩-@-6
	D102	Back-Order		3	DEF company	(Blank-Not yet suggested)	(Blank-Not yet suggested)	₩-@-Ŀ-□-₩
	D103	Back-Order		2	GHI company	(Blank-Not yet suggested)	(Blank-Not yet suggested)	₩-@-Ŀ



# Next steps


- Moving into prototyping phase (Draft early wireframes sketches of low-fi prototype)
- Converting the conceptual model into LoFi prototype
- Keeping in loop with project partners to check with meticulous progress on prototype
- Testing: Stakeholders, proto-testers?

# **Next steps**

My Componen... Getting Started X: 0 \* Mixed **Primitives** ◆ HomeCard W 352 11 24 Examples HomeCard 12. Frame 417 Auto layout T Description Constraints T Titte R5 image 1 S INFO FAQItem ♦ SideBar

1. Create components in Figma

# ABQ



# We would love some feedback!

- Owing to our unique constraints, testing would be difficult for us.
  - With limited access to the stakeholder, testing out such a model which has multi-user roles will be difficult.
  - Is "proto-testing" a good method?
  - What else can we do?